
StudyintheStates.dhs.gov Web Performance Metrics

Oct 1, 2018 - Oct 31, 2018



Total Visits

378,699

% of Total: 100.00% (378,699)

VVV

Avg. Visit Duration

00:02:18

Avg for View: 00:02:18 (0.00%)

~~~~

## Pageviews

465,496

% of Total: 100.00% (465,496)

VVVV

## **Unique Visitors**

153,248

% of Total: 100.00% (153,248)

VVV

## Avg. Pages / Visit

2.20

Avg for View: 2.20 (0.00%)

Avg. Time on Page

#### \_\_\_\_

00:01:54

Avg for View: 00:01:54 (0.00%)

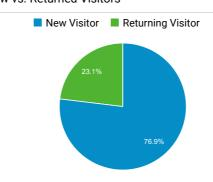


#### **Bounce Rate**

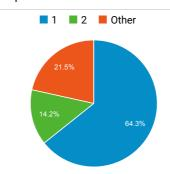
54.89%

Avg for View: 54.89% (0.00%)

#### New vs. Returned Visitors



#### Avg. Visits per Visitor



## Visits and Bounce Rate by Source/Medium

| Source / Medium                       | Sessions | <b>Bounce Rate</b> |
|---------------------------------------|----------|--------------------|
| google / organic                      | 115,724  | 59.31%             |
| (direct) / (none)                     | 44,295   | 53.40%             |
| sevp.ice.gov / referral               | 5,971    | 41.58%             |
| search.usa.gov / referral             | 5,279    | 33.79%             |
| bing / organic                        | 3,879    | 56.64%             |
| uscis.gov / referral                  | 2,776    | 37.18%             |
| educationusa.state.gov / referra<br>I | 2,739    | 32.31%             |
| iss.washington.edu / referral         | 1,593    | 38.29%             |
| mail.google.com / referral            | 1,373    | 47.71%             |
| yahoo / organic                       | 1,172    | 55.38%             |

#### **Total Pageviews**

| Page Title                                               | Pageviews | Bounce<br>Rate |
|----------------------------------------------------------|-----------|----------------|
| School Search   S<br>tudy in the States                  | 66,450    | 30.21%         |
| SEVP Portal Help<br>  Study in the Stat<br>es            | 18,921    | 42.24%         |
| Welcome   Study i<br>n the States                        | 16,113    | 48.94%         |
| Students and the<br>Form I-20   Study i<br>n the States  | 14,960    | 61.63%         |
| Paying the I-901 S<br>EVIS Fee   Study i<br>n the States | 14,559    | 39.14%         |

#### Sessions by Social Network

| Social Network | Sessions |
|----------------|----------|
| Facebook       | 1,053    |
| YouTube        | 863      |
| Quora          | 365      |
| Twitter        | 148      |
| reddit         | 33       |
| LinkedIn       | 24       |
| Naver          | 23       |
| VKontakte      | 12       |
| WordPress      | 12       |
| Instagram      | 10       |
|                |          |