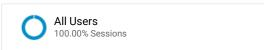
StudyintheStates.dhs.gov Web Performance Metrics

Sep 1, 2017 - Sep 30, 2017



Total Visits

278,862

% of Total: 100.00% (278,862)

ww

Avg. Visit Duration

00:02:19

Avg for View: 00:02:19 (0.00%)

~~~~

## Pageviews

344,946

% of Total: 100.00% (344,946)

ww

# **Unique Visitors**

120,459

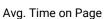
% of Total: 100.00% (120,459)

vvv

## Avg. Pages / Visit

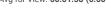
2.18

Avg for View: 2.18 (0.00%)



00:01:58

Avg for View: **00:01:58 (0.00%)** 

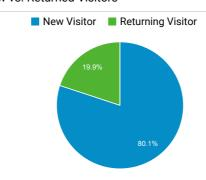


## **Bounce Rate**

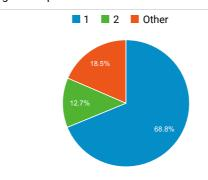
55.91%

Avg for View: 55.91% (0.00%)

## New vs. Returned Visitors



## Avg. Visits per Visitor



# Visits and Bounce Rate by Source/Medium

| Source / Medium                       | Sessions | <b>Bounce Rate</b> |
|---------------------------------------|----------|--------------------|
| google / organic                      | 89,490   | 61.18%             |
| (direct) / (none)                     | 27,207   | 52.25%             |
| ice.gov / referral                    | 6,756    | 36.66%             |
| search.usa.gov / referral             | 3,542    | 33.94%             |
| educationusa.state.gov / referra<br>I | 3,247    | 32.21%             |
| bing / organic                        | 3,043    | 60.50%             |
| uscis.gov / referral                  | 2,333    | 41.83%             |
| yahoo / organic                       | 2,112    | 60.94%             |
| egov.ice.gov / referral               | 1,099    | 32.03%             |
| m.facebook.com / referral             | 791      | 70.29%             |

## **Total Pageviews**

| Page Title                                                          | Pageviews | Bounce<br>Rate |
|---------------------------------------------------------------------|-----------|----------------|
| School Search   S<br>tudy in the States                             | 62,699    | 29.78%         |
| What is the Form<br>I-20?   Study in th<br>e States                 | 14,082    | 63.79%         |
| Welcome   Study i<br>n the States                                   | 12,271    | 48.45%         |
| Students   Study i<br>n the States                                  | 9,613     | 52.59%         |
| Obtaining a Socia<br>I Security Number<br>  Study in the Stat<br>es | 7,942     | 62.86%         |

## Sessions by Social Network

| Social Network | Sessions |
|----------------|----------|
| Facebook       | 1,468    |
| Twitter        | 359      |
| Quora          | 280      |
| LinkedIn       | 39       |
| reddit         | 33       |
| Naver          | 32       |
| YouTube        | 23       |
| VKontakte      | 22       |
| WordPress      | 11       |
| Blogger        | 5        |
|                |          |