StudyintheStates.dhs.gov Web Performance Metrics

May 1, 2017 - May 31, 2017



Total Visits

419,135

% of Total: 100.00% (419,135)

VVV

Avg. Visit Duration

00:02:26

Avg for View: 00:02:26 (0.00%)

Pageviews

518,125

% of Total: 100.00% (518,125)



Unique Visitors

171,762

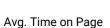
% of Total: 100.00% (171,762)



Avg. Pages / Visit

2.24

Avg for View: 2.24 (0.00%)



00:01:58

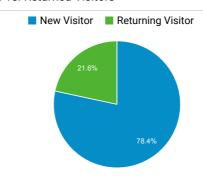
Avg for View: 00:01:58 (0.00%)



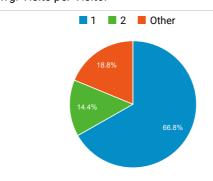
52.98%

Avg for View: 52.98% (0.00%)





Avg. Visits per Visitor



Visits and Bounce Rate by Source/Medium

Source / Medium	Sessions	Bounce Rate
google / organic	120,377	58.62%
(direct) / (none)	45,611	51.27%
ice.gov / referral	18,331	33.71%
search.usa.gov / referral	4,709	32.62%
bing / organic	4,048	55.39%
educationusa.state.gov / referra l	3,384	31.53%
uscis.gov / referral	3,238	39.59%
yahoo / organic	2,151	54.86%
m.facebook.com / referral	2,040	66.86%
iss.washington.edu / referral	1,093	42.45%

Total Pageviews

Page Title	Pageviews	Bounce Rate
School Search S tudy in the States	79,186	27.19%
Paying your I-901 SEVIS Fee Study in the States	38,796	33.48%
What is the Form I-20? Study in th e States	23,573	63.17%
I-901 SEVIS Fee P ayment Tutorial Study in the State s	20,938	61.34%
Redirection page Study in the State s	20,402	29.30%

Sessions by Social Network

Social Network	Sessions	
Facebook	3,564	
Twitter	504	
Quora	241	
WordPress	98	
LinkedIn	83	
Naver	58	
reddit	36	
YouTube	18	
Sina Weibo	12	
goo.gl	7	